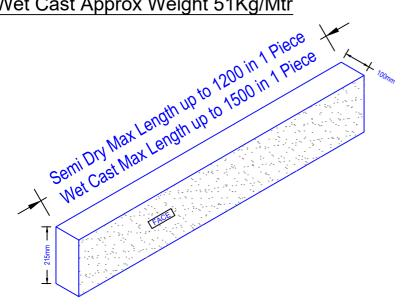


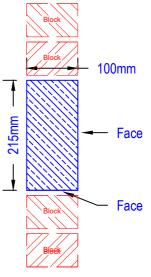
The Gate House, Fernhurst Business Park, Fernhurst, Haslemere, Surrey GU27 3HB

Tel: 01428 654781 Fax: 01428 661987 www.premierbuildingproducts.co.uk

Plain Heads

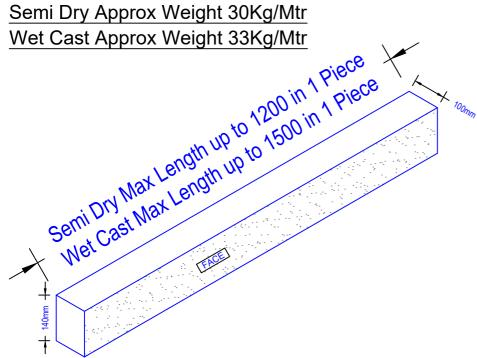
Plain Head 100 x 215mm Ref DH1 Semi Dry Approx Weight 46Kg/Mtr Wet Cast Approx Weight 51Kg/Mtr

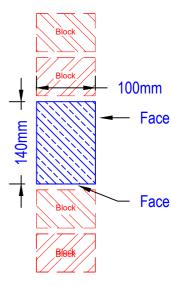




DH1 Head Section

Plain Head 100 x 140mm Ref DH2





DH2 Head Section

^{*} Other designs can be made to suit customers requirements



The Gate House, Fernhurst Business Park, Fernhurst, Haslemere, Surrey GU27 3HB

Tel: 01428 654781 Fax: 01428 661987 www.premierbuildingproducts.co.uk

Plain & Splayed Heads

100mm

Face

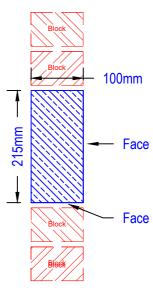
Plain Head 100 x 215mm Ref DH3 Semi Dry Approx Weight 61Kg/Mtr Wet Cast Approx Weight 69Kg/Mtr



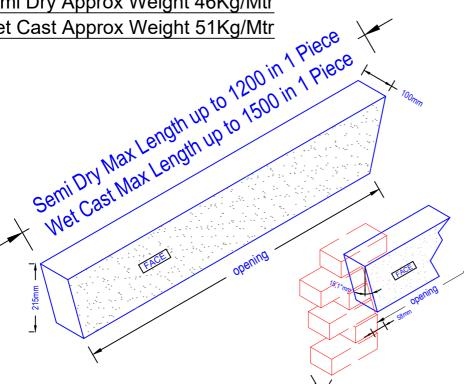
DH3 Head Section

Semi Dry Max Length up to 1200 in 1 Piece Semi Uny max Length up to 1500 in 1 Piece 290 Splayed End Head

100 x 140mm Ref DH4 Semi Dry Approx Weight 46Kg/Mtr Wet Cast Approx Weight 51Kg/Mtr



DH4 Head Section



* Other designs can be made to suit customers requirements



The Gate House, Fernhurst Business Park, Fernhurst, Haslemere, Surrey GU27 3HB

Tel: 01428 654781 Fax: 01428 661987 www.premierbuildingproducts.co.uk

Clipover Keystone Heads

Splayed End Keystone Head

100 x 215mm Ref DH5

Semi Dry Approx Weight 46Kg/Mtr

Wet Cast Approx Weight 51Kg/Mtr

Semi Dry Max Length up to 1200 in 2 Piece inc Max Length up to 1500 in 2 Piece inc Ma

Keystone Head

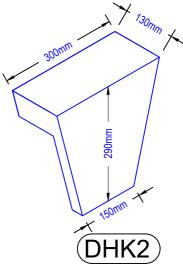
100 x 140mm Ref DH6

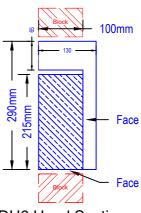
Semi Dry Approx Weight 46Kg/Mtr

Wet Cast Approx Weight 51Kg/Mtr

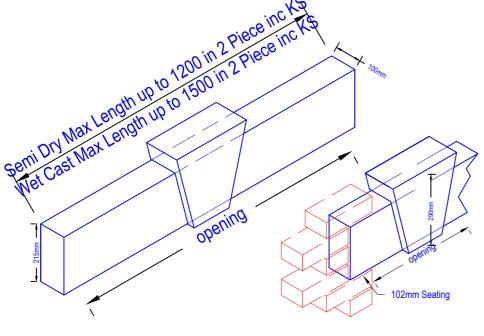
Slock 100mm Face

DH5 Head Section
With Clipover Keystone





DH6 Head Section WithClipover Keystone



* Other designs can be made to suit customers requirements



The Gate House, Fernhurst Business Park, Fernhurst, Haslemere, Surrey GU27 3HB

Tel: 01428 654781 Fax: 01428 661987 www.premierbuildingproducts.co.uk

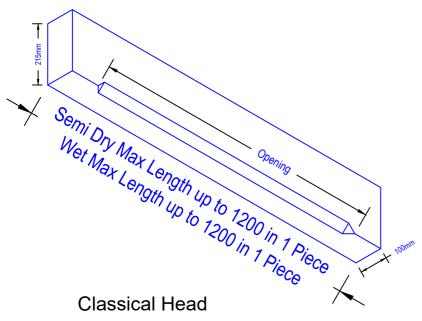
Chamfered & Classical Heads

Chamfered Head

100 x 215mm Ref DH7

Semi Dry Approx Weight 46Kg/Mtr

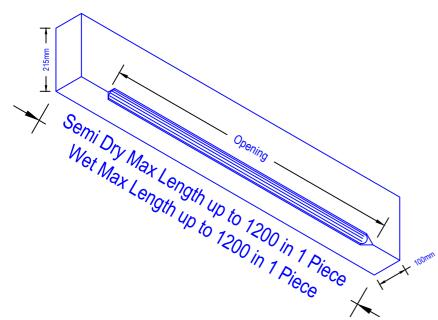
Wet Cast Approx Weight 51Kg/Mtr

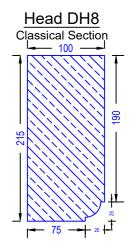


100

Head DH7
Chamfered Section

100 x 215mm Ref DH8
Semi Dry Approx Weight 46Kg/Mtr
Wet Cast Approx Weight 51Kg/Mtr





^{*} Other designs can be made to suit customers requirements